ELECTRIC GUITAR **AEX500N** SERVICE MANUAL



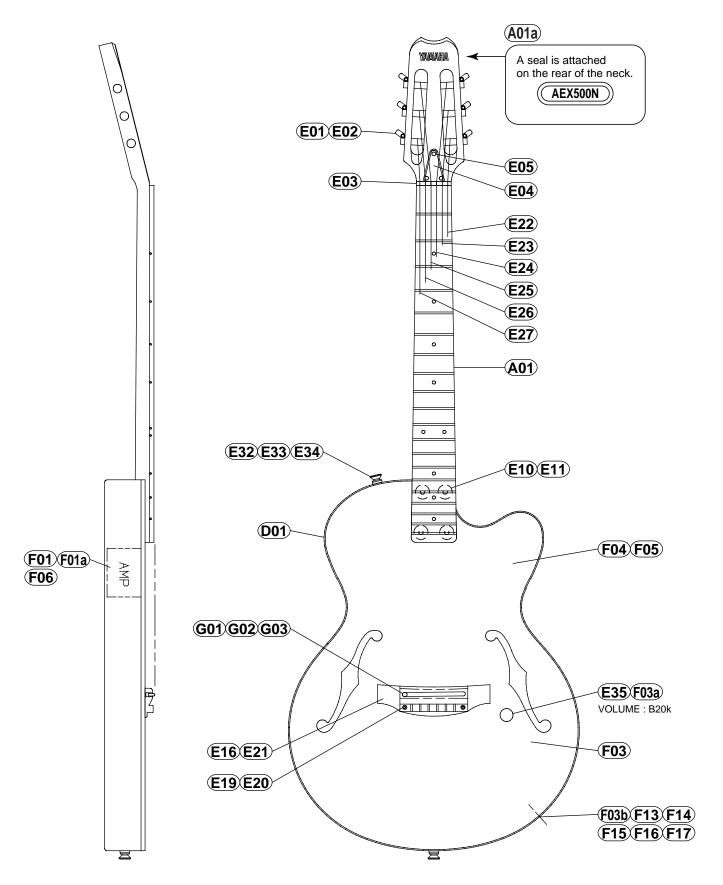
■ CONTENTS

OVERALL ASSEMBLY	2
AMPLIFIER ASSEMBLY	4
ELECTRICAL PARTS	5
CIRCUIT BOARD	6
	7
WIRING	8
SPECIFICATIONS	8





OVERALL ASSEMBLY



DX809760 QA170300 03714060 /Q014700	DESCRIPTION OVERALL ASSEMBLY Neck Assembly Seal Body Tuning Machine Assembly Round Head Wood Screw		AEX500N (QC45150)		
QA170300 03714060 /Q014700	Neck Assembly Seal Body Tuning Machine Assembly		(QC45150)		
QA170300 03714060 /Q014700	Seal Body Tuning Machine Assembly		(QC45150)		
)3714060 /Q014700	Body Tuning Machine Assembly		(40.000)		1
)3714060 /Q014700	Tuning Machine Assembly				
)3714060 /Q014700	Tuning Machine Assembly				
)3714060 /Q014700					
)3714060 /Q014700			1set		15
/Q014700	Round Head Wood Screw	RM1258 (GOLD)	ISEL	8	13
		2.1X8		8	
/Q011800		43mm (Ivory)			0
	Rod Cover	BL			0
	Oval Head Wood Screw	2.1X10 FCM3BL (BL)		3	0
QC205200	Neck Joint Bushing	BL		4	0
EN240070	Oval Head Tapping Screw	5.0X45 FCM3BL (BL)		4	
C452000	Nut Assembly				
20454100	Oval Head Wood Screw	2.4X16 FCM33G (CR)		2	0
2277460					V
0070400				2	0
			(0.4.000.00)		0.
			, , , , , , , , , , , , , , , , , , , ,		
	Strings	CG S13	3 (QA33320)		
	Strings	CG S14	4 (QA25310)		
	Strings	CG S15	5 (QA25320)		
3B802460				2	02
					02
					02
			VOLUME	2	0
2C466500	Knob Assembly	M19 H17.5	VOLUME		
			AEX500N		
EB620020	Oval Head Wood Screw	2.7X13 FCM3BL		2	03
	Electrical Unit		JACK & M.VOLUME (QC39950)		
QC259500	Variable Resistor	B20K ohm	MASTER VOLUME		0
B201120	Jack				0
					04
		3 0X8 ECM3BL (BL)		2	
				<u> </u>	0
					-
					0
				2	0
					0
	Flat Washer				0
ET800040	Toothed Lock Washer	9S (A)		3	0
QA360200	Pickup Assembly	HT mono.	Piezo		1
		X2P-XHP 2P			0
					0
3021000					
C354400	Accessory Unit (G-5)		1set		0
	3377460 A079400 	3377460 Cap A079400 Mount	3377460CapM5.0 (WH)A079400Mount75X3X9.5 (Ivory)StringsCG S11StringsCG S12StringsCG S13StringsCG S14StringsCG S15StringsCG S16B802460Strap ButtonGOLDN230130Oval Head Tapping Screw3.0X32 GOLD (GL)B793700SpacerBLRC466500Knob AssemblyM19 H17.5RC454500Amplifier AssemblyB20K ohmB201120JackBattery Case AssemblyRC259500Variable ResistorB20K ohmB201120Jack3.0X8 FCM3BL (BL)C668400Cord ClampB518300Jack PanelB620020Oval Head Wood Screw2.7X13 FCM3BL (BL)C668400Cord ClampB7180040Toothed Lock WasherPS (A)A360200Pickup AssemblyHT mono.R20010Flat WasherCRR30040Toothed Lock WasherPS (A)R4360200Pickup AssemblyHT mono.R20120Cace, Pickup (PU-G)PU-G FG	3377460 Cap M5.0 (WH) A079400 Mount 75X3X9.5 (Ivory) Strings CG S11 1 (QA33300) Strings CG S12 2 (QA33310) Strings CG S13 3 (QA25310) Strings CG S16 4 (QA25310) Strings CG S16 5 (QA25320) Strings CG S16 6 (QA25330) B802460 Strap Button GOLD 0 (QA25330) Parsings CG S16 6 (QA25330) B793700 Spacer BL VOLUME IC456500 Knob Assembly M19 H17.5 VOLUME IC456500 Call Head Wood Screw 2.7X13 FCM3BL AEX500N IC259500 Variable Resistor B20K ohm MASTER VOLUME IC259500 Variable Resistor B20K ohm MASTER VOLUME IC25900 Dack Card Clamp B20120 Acx Assembly IC25900 Dack Panel Dack Card Clamp	3377460 Cap M5.0 (WH) 75X3X9.5 (Ivory) 1 (QA33300) 2 Strings CG S11 1 (QA33300) 2 (QA33310) 2 (QA33320) - Strings CG S12 2 (QA33320) 3 (QA33320) - <td< td=""></td<>

* New Parts

RANK:Japan only

WARNING: CHEMICAL CONTENT NOTICE!

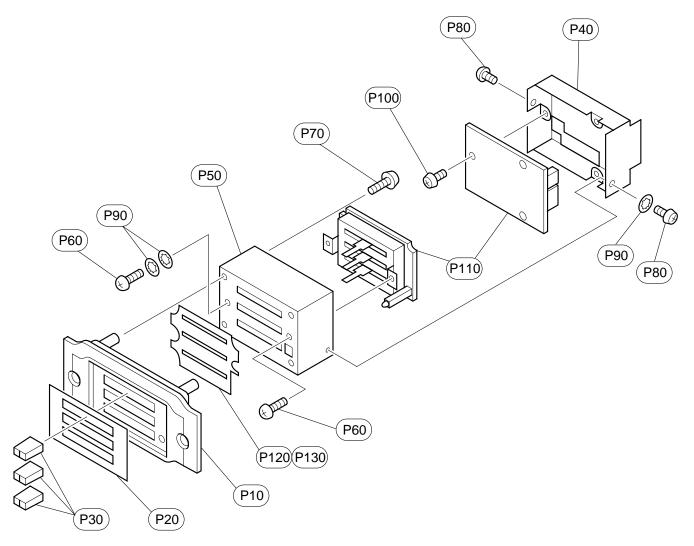
The solder used in the production of this product contains LEAD. In addition, other electrical/electronic and/or plastic (where applicable) components may also contain traces of chemicals found by the California Health and Welfare Agency (and possibly other entities) to cause cancer and/or birth defects or other reproductive harm.

DO NOT PLACE SOLDER, ELECTRICAL/ELECTRONIC OR PLASTIC COMPONENTS IN YOUR MOUTH FOR ANY REASON WHAT SO EVER!

Avoid prolonged, unprotected contact between solder and your skin! When soldering, do not inhale solder fumes or expose eyes to solder/flux vapor!

If you come in contact with solder or components located inside the enclosure of this product, wash your hands before handling food.

AMPLIFIER ASSEMBLY



	REF NO.	PART NO.	DESCRIPTION		REMARKS	QTY	RANK
*		QC454500	AMPLIFIER ASSEMBLY		AEX500N		
	P10	QC398300	Frame	AEX-J2			02
	P20	QC398400	Panel	AEX-J2			03
	P30	QC200500	Knob		LOW,MID,HIGH	3	08
*	P40	QC398500	Amplifier Case, Lower				
*	P50	QC398600	Amplifier Case, Upper				
	P60	VT805400	Tras Head Screw	2.5X6 MFZN2BL (BL)		2	01
*	P70	QC399700	Pan Head Tapping Screw	2.6X6 FNM33G (NI)		4	
	P80	QC187900	Bind Head Tapping Screw	3.0X5 ZMC2BL (BL)		2	
	P90	QC224900	Toothed Lock Washer	M3.0 ZMC2BL		3	02
	P100	EG330360	Bind Head Screw	3.0X6 MFZN2BL (BL)		3	01
*	P110	QC454400	Circuit Board	AEX-J1			
*	P120	QC398700	Dust-proof Cloth				
*	P130	QC398800	Adhesive Tape				

* New Parts

RANK:Japan only

ELECTRICAL PARTS

	FENO		DESCRIPTION		REMARKS		
	EF NO.	PART NO.	DESCRIPTION ELECTRICAL PARTS			QTY	RANK
		00454400			AEX500N		
*	~	QC454400		AEX-J1			~
	C1	UB013220		2200p K 50V			01
	C2		Monolythic Cera. Cap.	1000p K 50V			01
	C3		Monolythic Cera. Cap.	0.068u K 50V			01
	C4		Monolythic Cera. Cap.	0.1u Z 50V			01
	C5	UI366100	Electrolytic Cap.	1u/50V			01
	C6	UB014120	Monolythic Cera. Cap.	0.012u K 50V			01
	C7	UB044470	Monolythic Cera. Cap.	0.047u K 50V			01
	C8		Monolythic Cera. Cap.	2700p K 50V			01
	C9		Monolythic Cera. Cap.	0.01u K 50V			01
	C10		Electrolytic Cap.	22u/16V			01
	C11		Electrolytic Cap.	22u/16V			01
	C12		Monolythic Cera. Cap.	0.033u K 50V			01
	2101		Monolythic Cera. Cap.	0.1u Z 50V			01
	2102		· · · · · · · · · · · · · · · · · · ·				
			Monolythic Cera. Cap.	100p J 50V			01
	2103		Monolythic Cera. Cap.	47p J 50V			01
	2104		Monolythic Cera. Cap.	0.01u K 50V			01
	2105		Electrolytic Cap.	1u/50V			01
	2106	UB045100	Monolythic Cera. Cap.	0.1u Z 50V			01
	C107	UB045100	Monolythic Cera. Cap.	0.1u Z 50V			01
	2108		Monolythic Cera. Cap.	100p J 50V			01
	2109		Monolythic Cera. Cap.	47p J 50V			01
	2110		Electrolytic Cap.	1u/50V			01
	2111			2200p K 50V			01
	2112		Electrolytic Cap.	10u/16V			01
	CN1	LB918020		B2B-XH-A	to PIEZO P.U.		01
	CN3						
			Base Post Connector	B2B-XH-A	to BATTERY		01
		LB918030		B3B-XH-A	to JACK & M.VOLUME		01
	D1	VB797600		RLS-73			01
	IC1	XN309A00		TL062CPS	OP AMP		03
	C101	XN309A00	IC	TL062CPS	OP AMP		03
L	ED1	VG261500	LED	3X5 RE	BAT.		01
	R1	RD259100	Carbon Resistor(chip)	1M J			01
	R2			4.7M J			01
	R3		Carbon Resistor(chip)	6.8K J			01
	R4			5.6K K			01
	R5		Carbon Resistor(chip)	15K J			01
	R6	RD257220		22K J			01
	R7						-
				12K J			01
	R8		(1)	12K J			01
	R9	RD256390		3.9K J			01
	R10	RD256390	(1)	3.9K J			01
	R11	RD256220		2.2K J			01
	R12	RD255220		220K J			01
	R13	RD256150	Carbon Resistor(chip)	1.5K J			01
	R14	RD257100	Carbon Resistor(chip)	10K J			01
	R15	RD256220	Carbon Resistor(chip)	2.2K J			01
	R16	RD254470		47K J			01
	R17			47K J			01
	R18	RD257120		12K J			01
	R19		Carbon Resistor(chip)	6.8K J			01
	R101			1K J			01
	R102		Carbon Resistor(chip)	470K J			01
	R102			5.6K J			01
	R104		Carbon Resistor(chip)	4.7K J			01
	R105			10K J			01
	R106			10K J			01
	R107	RD258100		100K J			01
	R108			4.7K J			01
	R109	RD254470		47K J			01
F	R110	RD256220		2.2K J			01
F	R111	RD254470	Carbon Resistor(chip)	47K J			01
F	R112	RD254470		47K J			01
*		HX809530	Carbon Resistor	47K J			
	RX1	XQ685A00		RH5VL55AA	RESET		02
	TR1	VQ986700		2SC4081			01
	VR1	HX808620		50KB RA2043-20	LOW		04
	VR2	HX808620		50KB RA2043-20	HIGH		
							04
	VR3	HX808620	Slide Variable Resistor	50KB RA2043-20	MID		04

*:New Parts

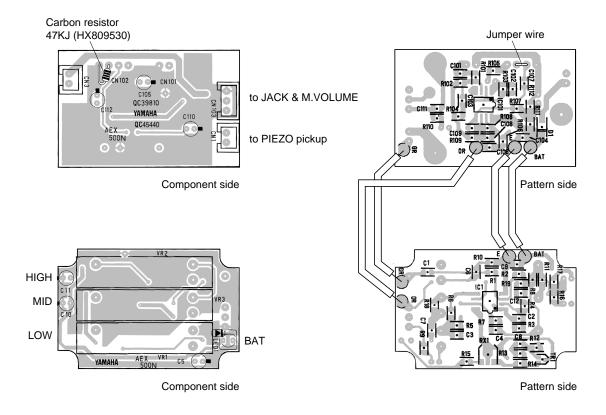
RANK:Japan only

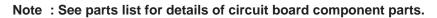
REF NO.				NO. DESCRIPTION REMARKS		REMARKS	QTY	RANK
	VT188900	LED Spacer Jumper Wire Angle Bracket Pan Head Screw	17.7L				02	
		Jumper Wire			(QC39820)			
		Angle Bracket						
	EA320036	Pan Head Screw	2.0X3			3	01	

* New Parts

RANK:Japan only

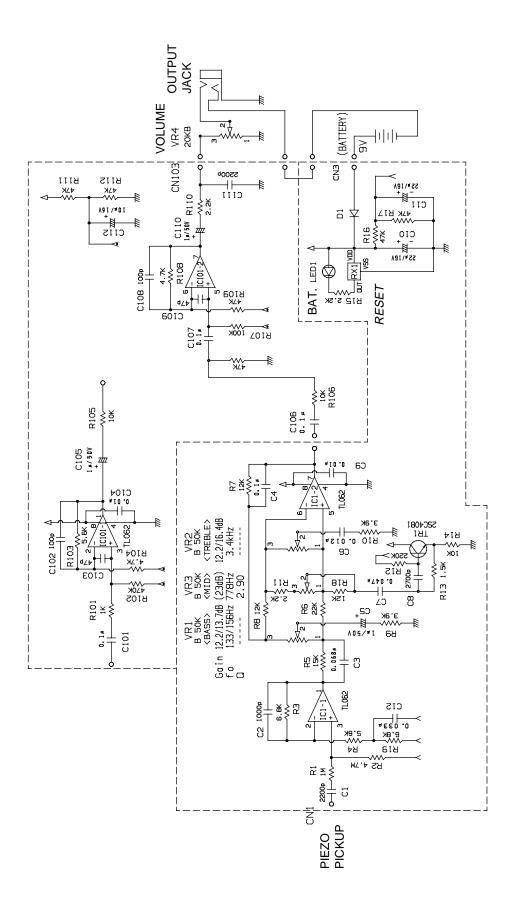




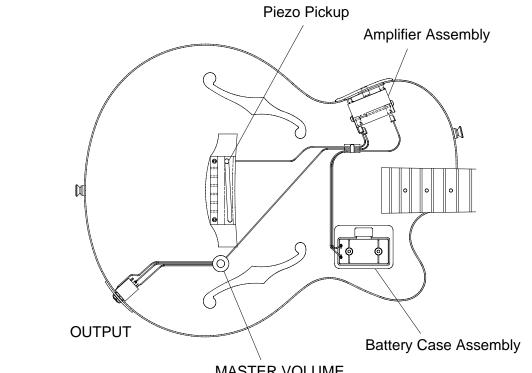


QC45440

CIRCUIT DIAGRAM



WIRING



MASTER VOLUME

■ SPECIFICATIONS

• STANDARD SPECIFICATIONS

Scale Length628.6mm
Body-Neck ConstructionBolt On
Length979.0mm
Width360.0mm
Net Weight3.0kg
• COLOR
Body
BL·····Black
NT·····Natural
SBB ·····See-through Blue Burst
Neck
NT·····Natural
• BODY
MaterialAlder, Spruce
Body Depth50.0mm
● FINGERBOARD
Material
Fingerboard Width
No. of Frets20
• NECK
Material
Neck Thickness1-F 20.9 mm, 12-F 23.1 mm
• PARTS
HardwareGold Plated
Nut ·····Urea
BridgePiezo Pickup
StringsS11-S16
• CONTROLS
Volume ·····B20k ohm x 1
• PICKUPS
PickupPiezo Pickup HT